2022-FALL SEMESTER GLS APPLICATION GUIDANCE

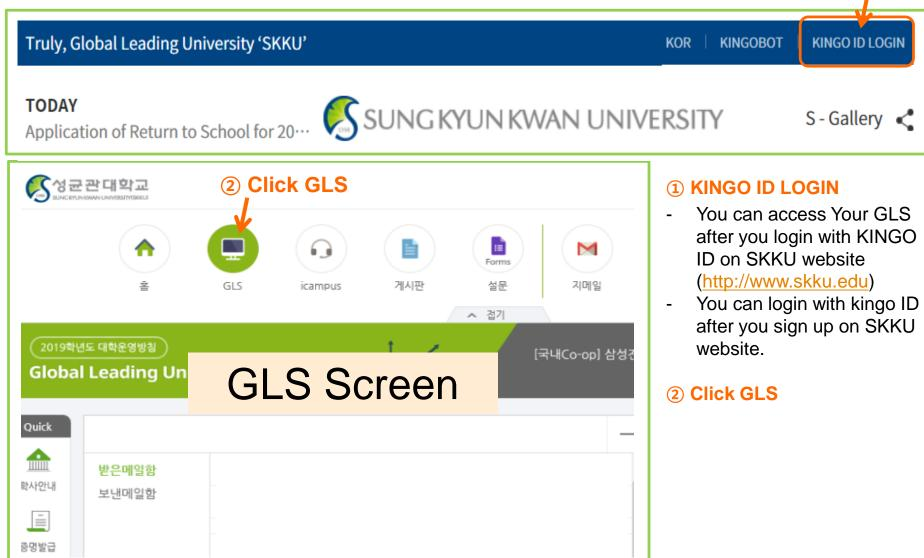
SKKU DORMITORY

CONTENTS

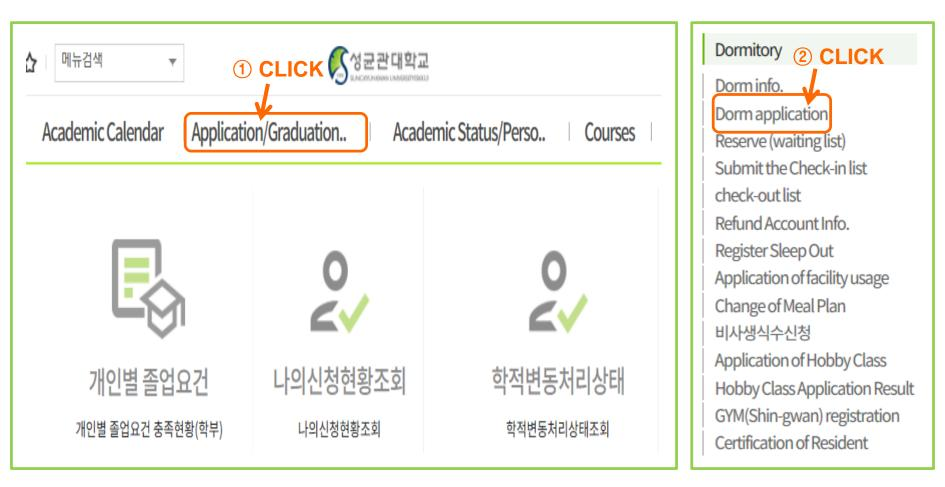
 1. Access to GLS(KINGO ID LOGIN) PAGE 3 2. Apply for Dormitory Application PAGE 5 3. Check Application Status **PAGE 12** 4. Modify or Cancel Application **PAGE 13** 5. Check Admission Result and Dormitory Fee **PAGE 14** 6. Cancel Dormitory Admission **PAGE 15**

1. Access to GLS(KINGO ID LOGIN)

① Click "KINGO ID LOGIN" on SKKU website(<u>http://www.skku.edu</u>)



1. Access to GLS(KINGO ID LOGIN)



Dorm application

- Click "GLS" and then click "Application/Graduation requirements Management"
- You can find "Dorm application". Click it.

2. Apply for dormitory application: Step1_Select Application

- KINGO ID LOGIN-> GLS -> Application/Graduation Requirements Management -> Dormitory -> Dorm application
- When you click on "Dorm application" you can see the dormitory application as below. It will be showed during application period only.

Student ID		Name	Degree Course		Undergraduate (Majo			SEARCH
otal 1	Select (One of appli	cations					
lo.	Apply Campus		Dormitory		Semester		Арр	lication Detail
1	Possible to Apply HSSC(Se		Myengryunhaksa + Leased Building	2019 year	Fall Semester	1차 - 1		
2	Possible to Apply	NSC(Suwon)	Bongryonghaksa(Suwon dormitory)	2019 year	Fall Semester	1		

Select one of applications

- <u>CLICK "Possible to Apply"</u> between HSSC(Seoul) and NSC(Suwon)
- Assigning dormitory is not according to in order of applying. Applying within the application period.
- You can modify the contents of application within the application period.

2. Apply for dormitory application: Step2_Check Personal Info.

The period of validity of TB test & Penalty points

1 Click



Previous semester's grades

Yr. of Grades Earned	Acquired Academic Semester	Individual TB test record In-school check-up
Credits Earned	(Cup de Deint Augus de)	③ Fill in your Bank Information
Refund Info.		Previous vear
Bank for Refund	*	Penalty points Disciplinary Result
Bank Account for Refund	Acct Holder	Disciplinary Result Year/Semester

Personal Information

You can not modify the part 'address when entering the school'.

Previous semester's grades

- The grades are average(grade cutline) from assigned applicants.
- Exchange students who only took Pass/Fail classes will be requested a previous semester grade.

Refund Information

 Fill your Korean bank account information for the refund. If you don't have Korean bank account yet, just fill "1" and choose any bank. You can modify it after you check in dormitory.

The period of validity of TB test

- A vaild TB test check-up(by the school's medical center or individual) should be taken in 2 months before the check-in date.
- Bring your TB test when you check in dormitory.

Penalty points.

- You will not be selected if you got penalty points more than 15 points even though you can apply for dormitory.

2. Apply for dormitory application: Step3_Select CHECK-IN DATE & Dorm



Select your Check-in date

- After application period, you can not modify your check-in date.
- You can not check in dormitory before the date you select
- Check-in can be made as you select check-In date, or after that day. Checkin cannot be allowed before the designated date of check-in.

Select dormitory according to your preference

- You can see dormitories which are available to apply.
- Select dormitories and move them to right side(Use the right and left arrows).
- You can apply any dormitory among available dormitories.
- You can arrange and change preferred dormitory in order (Use the up and down arrows)

Dormitory Fee

- A dormitory fee which you can see on the screen is based on your first choice.
- A dormitory fee will be different according to dormitory type and your check–in date.

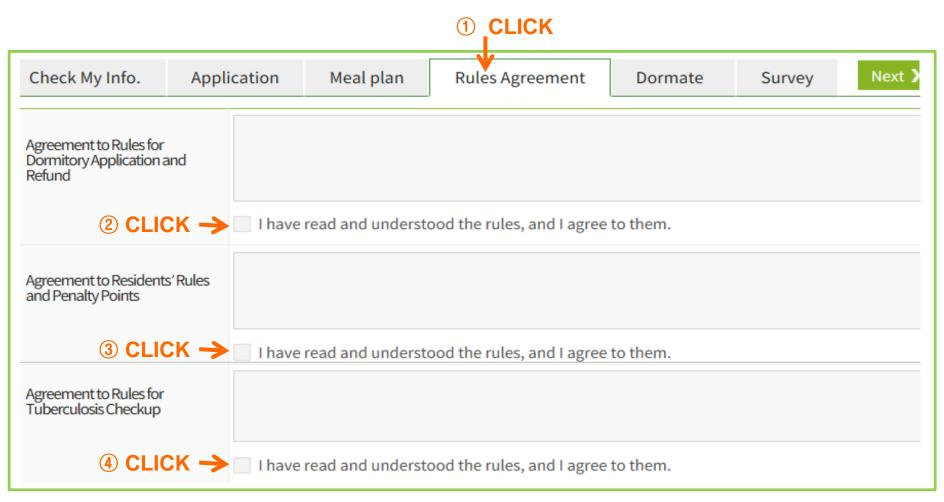
2. Apply for dormitory application: Step4_Meal Plan

	⁽²⁾ CLICK						
Check My Ir	fo. Application	Meal plan	Rules Agreement	Dormate	Survey	Next >	
Options	ONone O.5m/da	y(3800won) 🔘 🛛	1m/day(3500won) (1.5m/day(3200wo	n) (2m/day	(3000won)	
Meal plan fees meals fee Won (오) Selected meal (s) (오) Enter Period 일) (-) Deducted meals) (=) To							
Notices and Rules							
	I have read and agree	e to all the notices	and rules.				

Select meal coupon

- No application for E-Zipbob meal coupons in Fall semester. Please skip this page.
- Meal coupons can be purchased from the vending machine at the cafeteria.

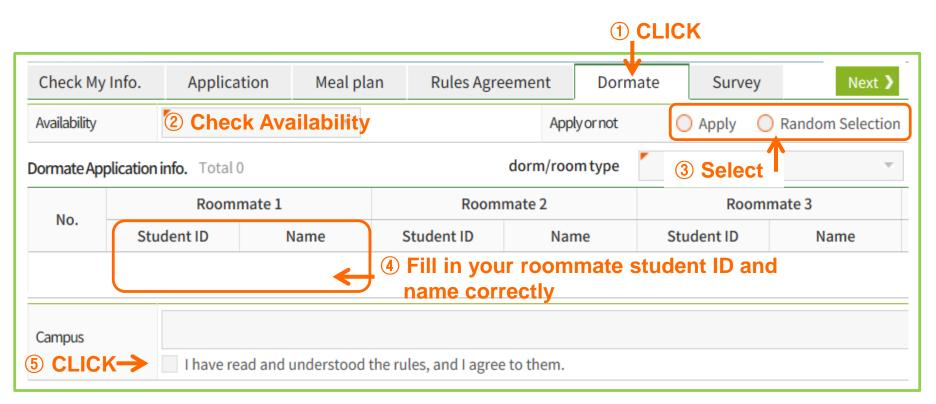
2. Apply for dormitory application: Step5_Rules Agreement



Agree to Rules

You can apply for dormitory application after you check on the rules agreement.

2. Apply for dormitory application: Step6_Dormmate application



Check Availability of Dormmate

- Check you are available to apply for dormmate first and then apply. (New students cannot apply)
- It is available when you choose double room in the first choice.
- Both students who did not receive dormitory penalty points during previous semester can apply.

Fill in dormmate application information

- Fill in your roommate student ID and name(both side must write each other's).

Notice

- Dormmate will be accomplished when both students are assigned to same dormitory.

2. Apply for dormitory application: Step 7_Fill survey and Submit application

Student ID			Name	Degree Course	Under	graduate (Major)	SEARCH
otal	1/2						
No.	o. Apply		Campus	Dormitory		Semester	Application Details
1	Ongoing HSSC(Seoul)		HSSC(Seoul)	Myengryunhaksa + Leased Building			
2	2 Impossible to Apply NSC(Suwon)		NSC(Suwon)	Bongryonghaksa(Suwon dormitory)			
	eck My Info his will be u			l plan Rul ② Se not be possible to meet all	lect your		vey ding is appreciated.
Chro	notype	None	O After 1A.M.	O Befor 1A.M.			
	itivities	None	🔵 To heat	🔵 To cold	Smoking	Smoker	🔘 Non-smoker

Survey

- The survey can be used for arranging your roommate.
- It is difficult to arrange your roommate who is exactly matching with your answers.

Application

- Your application will be finished after you click 'Application'.
- You have to check your application is accomplished successfully
- After you finish applying your status of application will be seen as modifying instead ongoing .

(3) You must click 'Application' to submit your

3. Check Application Status

KINGO ID LOGIN-> GLS -> Application/Graduation Requirements Management
 -> Dormitory -> Dorm info.

☆ <u>메뉴검색</u> ▼ ジ 성군관대학교										
Academic Calendar Appl	ication/Grad	luation	Academi	c Status/Perso.	.					
Dorm info. ×										
Application/Graduation Requirements Management > Dormitory > Dorm info. Invoice Cancel(refund)										
N 1 Check your application SEARCH										
No. Campus Yr. ^H	Recruiting Positions	Order	Status Details	Full Payment (Y/N)	Full					
1 Check Campus/Year/ Rec	ruiting Positio	ons/Order	application							
Check My Info. Dormitory Info.	Dormate	⁽²⁾ Your	Status [Details will	be					
Schedule		-	tion' sta							
Campus		nester		Deg	jree					
Preferring dormitories Total 1 / 8										
Preference Dormitory	Preferred Date for Joining Compared		~	Day	ys					
	Check-out date	🛗	Check	-out reason						
	State		 Dormitory 							

Check your application

- Campus, Year, Recruiting positions, and Order are correct.
- If your application is accomplished successfully, the 'Status Details' will be 'application' status.
- If the 'Status Details' does not show 'application', your application is not accomplished successfully.
 You must check your
 - You must check your 'Status Details' is 'application' or not after you finish applying.

4. Modify or Cancel Application

- KINGO ID LOGIN-> GLS -> Application/Graduation Requirements Management -> Dormitory -> Dorm application
- ✤ You can modify your application during the application period.

	③ Click 'Modify Application' after you modify your application										
Applica	Application/Graduation Requirements Management > Dormitory > Dorm application										
Student ID Name Degree Course Undergraduate (Major) SEARCH											
Total	Total 1/2 ① Click 'Modify Application Form' to modify your application										
No.	Apply Campus		Campus	Dormitory	Semest	er Applicati	on Details Cł				
1	Modify Applica	tion Form	HSSC(Seoul)	Myengryunhaksa + l Building	eased		1				
2	2 Impossible to Apply NSC(Suwon) Bongryonghaksa(Suwon dormitory)										
4											
Che	eck My Info.	Applicatio	on Meal pla	an Rules Agreem	ent Dormate	Survey	Next 🕽				
2	You can cli	ck and n	nodify each	category							

Modify your application form

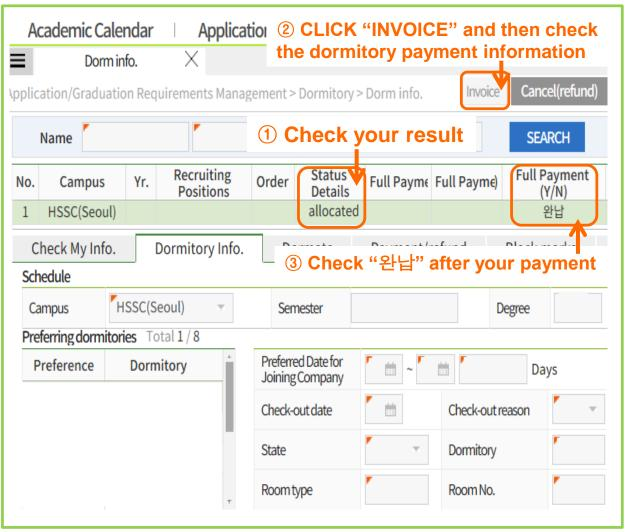
- You can modify your application when you click 'Modify Application Form'.
- After you finish modifying, click the button 'Modify Application' on the top.

Cancel

- Click 'Modify Application Form' first and then click 'Cancel'

5. Check Admission Result and Dormitory Fee

- KINGO ID LOGIN-> GLS -> Application/Graduation Requirements Management
 -> Dormitory -> Dorm info.
- You can check your admission result on the announcement day.



- Check your dormitory admission result:
- Application : The admission application has been completed.
 Currently, successful applicants have not been announced.
- Allocated : As a successful applicant, you are a candidate for the admission. Please find the allotted dorm and room type. Click "Invoice" on your GLS and pay for your dormitory fee within designated period. After your payment, Check "완납" on your GLS.
- Rejected : As shown from the result of the announcement, you are not a candidate for the admission. Cancellation of residence : Your allotment has been cancelled due to the nonpayment of the dorm fee within the designated period.

6. Cancel Dormitory Admission

Kingo ID Login-> GLS-> Application/Requirement Management -> Dorm info.
-> "Cancel(Refund)" Click

☆ 메뉴검색 ▼													
Ac	ademic Caleno	dar /	Appli	cation/0	Grad	uation		Aca	demio	: Status,	CLIC	CLICK	
=	Dorm info.	X											
Application/Graduation Requirements Management > Dormitory > Dorm info. Invoice Cancel(refund)													
Name SEARCH									CH				
No.	Campus	Yr.		ecruiting Positions		Order		Status Details		Full Payment (Y/N)		Full	
1	HSSC(Seoul)		:	application									
Che	ck My Info. Do	ormitory l	Info.	Dormate Payment/refund Black mark			k marks	s Survey					
Sched	ule												
Camp	ous			T	Sem	lester					Deg	ree	
Prefer	ring dormitories	Total 1/8	8										
Pre	ference Do	ormitory	1	Preferred I Joining Co				~	1.1	F	Day	S	
				Check-out date		💼			Check-out reaso		n		
			State				Ψ.	Dormi	tory	-			

Cancel(Refund)

- If you want to cancel the dormitory application after your payment, Click "Cancel(refund)" on your GLS.
- It is possible to get full refund When you click "Cancel(refund)" before the date which you choose the check in date.
- If you are assigned to the Leased building, you have to click "Cancel(refund)" before the Regular check in date of Leased building. Otherwise you could not get refund your money.